

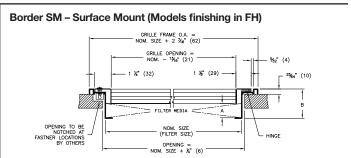
FILTER GRILLE FRAME STYLE SELECTION GUIDE

FILTER GRILLE FRAME STYLES

Grille Name	Surface Mount SM	Lay in								Filter Media Size	
		Frame		Panel						(Filter by Others)	
		ТВ	17	3P	3PA	916P	916PA	17P	17PA	1"	2"
530FF/535FF	Χ	Χ	Х	Х		Х		Χ		Χ	Χ
630FF/635FF	Χ	Χ			Х		Χ		Х	Х	Χ
730FF/735FF	Χ	Χ								Х	Х
80FF	Х	Χ	Х	Χ		Х		Χ		Х	Χ
10AFF	Χ	Χ			Х		Χ		Х	Х	Х
10FF	Χ	Χ	Х	Х		Х		Χ		Х	Х
60FH/70FH/80FH	Χ	Χ								Х	
0FH/91FH/95FH/96FH	Х									X	Χ

SURFACE MOUNT

Border SM – Surface Mount (Models finishing in FF) NOMINAL DUCT = D OUTSIDE STACK = D - 1/8" (3) FILTER SIZE = D - 1/4" (6) NOTCH CEILING / WALL TO CLEAR HINGE KEEPER AND SCREW 5/16" (8) OVERALL = D + 3 3/16" (81)

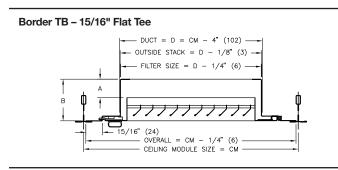


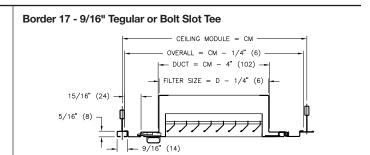


FILTER GRILLE FRAME STYLE SELECTION GUIDE

LAY IN

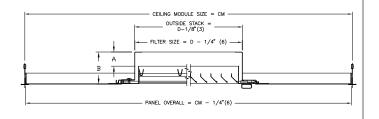
Frame



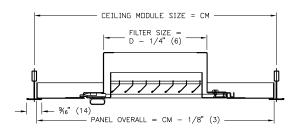


Panel

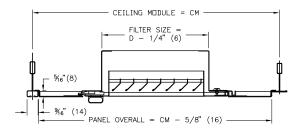
Border 3P/3PA - For 15/16" Flat Tee



Border 916P/916PA - For 9/16" Flat Tee



Border 17P/17PA – For 9/16" Tegular or Bolt Slot Tee





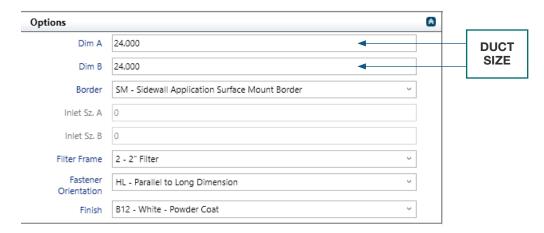
FILTER GRILLE FRAME STYLE ORDERING GUIDE

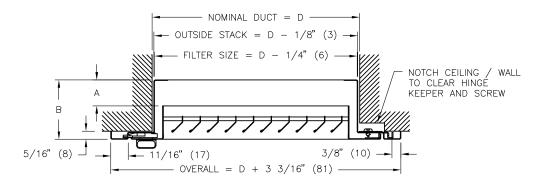
SURFACE MOUNTED FILTER GRILLES

When ordering filter grilles with the SM border, the grilles are ordered by **DUCT SIZE**.

Example:

If the following grille is ordered in All-In-One:





Duct Size = 24" x 24"

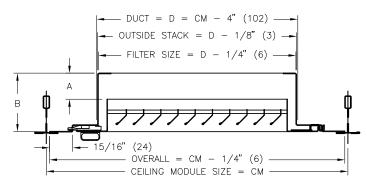
Overall Size = $27 \ 3/16$ " x $27 \ 3/16$ "



FILTER GRILLE FRAME STYLE ORDERING GUIDE

LAY-IN FILTER GRILLES

When ordering filter grilles for any lay-in application, the grilles are ordered by CEILING MODULE.

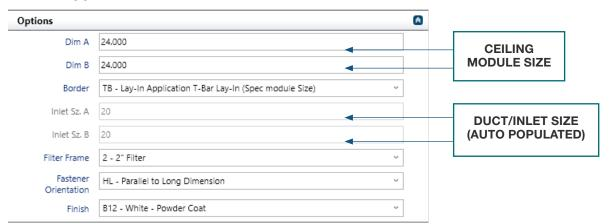


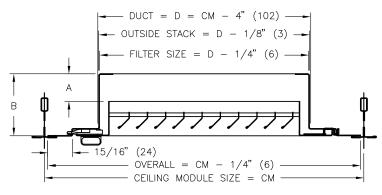
For border styles TB and 17 the inlet/duct size are automatically populated in All in One.

For border styles 3P, 3PA, 916P, 916PA, 17P and 17PA the inlet/duct size are manually entered and must be at least 6" smaller than the ceiling module size.

Example – Lay-In Frame:

If the following grille is ordered in All-In-One:





Duct Size = 20" x 20" (grayed out, automatically populated)

Overall = 23 3/4" x 23 3/4"

Ceiling Module Size = 24" x 24"

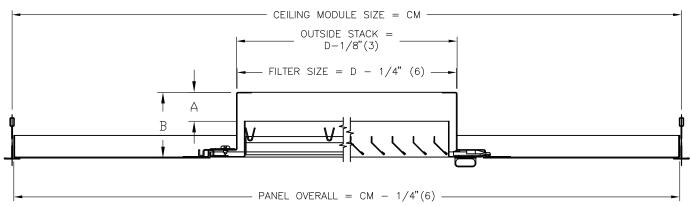


FILTER GRILLE FRAME STYLE ORDERING GUIDE

Example – Lay-In Panel:

If the following grille is ordered in All-In-One:





Duct Size = $8" \times 6"$

Overall Size = $23 \ 3/4$ " x $23 \ 3/4$ "

Ceiling Module Size = 24" x 24"