
# Accessories




# **Louver Accessories**

#### **Bird Screen**




Bird screens are ½" (12.7mm), ¾" (19.1mm) or 1: (25.4mm) mesh, 0.063" (1.60mm) diameter screen in non-rewirable U-shaped frames for permanently securing screen mesh. Bird screens are available in expanded aluminum and expanded aluminum with frame construction. Gauges available - 051, 16 and 19 ga. Available for interior or exterior mounting.

#### Insect Screen



Insect screens are  $18 \times 16 (1.4 \times 1.6 \text{ mm})$  mesh, 0.012" (0.30mm) diameter screen in non-rewirable U-shaped frames for permanently securing screen mesh. Insect screens are available in aluminum or bronze construction. Gauges available - 051, 16 and 19 ga. Available for interior or exterior mounting.


### Blank-offs



The extruded polystyrene insulation is factory mounted with panel screws.

- Aluminum blank-off panels available with or without insulation Insulated blank-off panels available in 1", 1-½", 2" and 3" insulation thickness.
- · Gauges available
  - 14 and 18 ga. (Aluminum construction only)

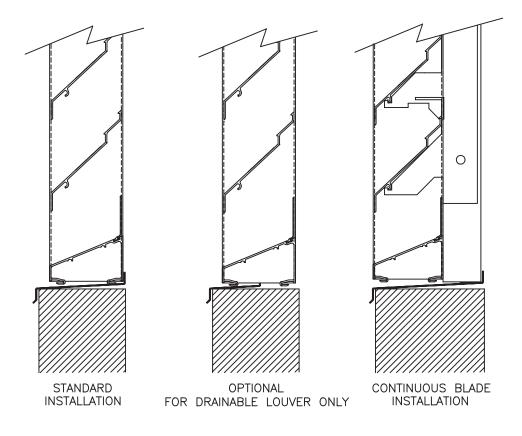
### **Formed Metal Sill**

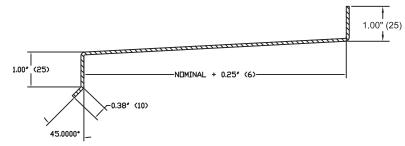


Loose sill is available in 4" to 10" widths in 14-gauge aluminum construction. For single sections, the length of the sill must be equal to the opening width, with a maximum section length of 120" (3048mm). For multiple sections, the minimum recommended overlap is 6" (152mm) with a sealant in between (minimum ¼" bead).

# Louvers Accessories

# **Formed Metal Sill**





MATERIAL: ALUMINIUM 14 GA. (0.064")

NOTE: -FOR SINGLE SECTION, THE LENGTH OF THE SILL

MUST BE EQUAL TO THE OPENING WIDTH (MAXIMUM SECTION LENGTH = 120" (3048)).

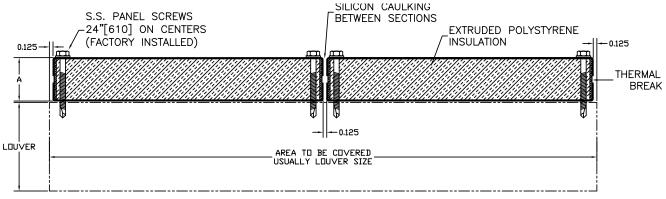
-FOR MULTIPLE SECTIONS, THE MINIMUM RECOMMENDED

OVERLAP IS 6" WITH A SEALANT IN BETWEN (MIN 1/4" BEAD)

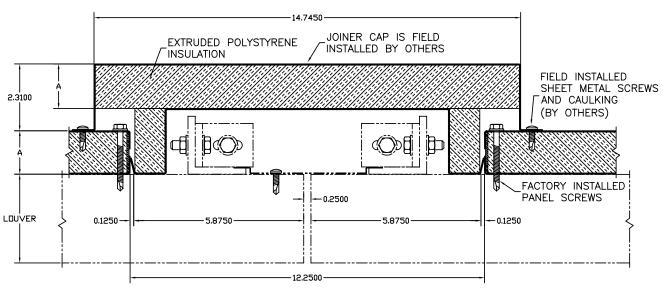
# **Accessories**



# Standard / Multi-Section Insulated Blank-Offs with Thermal Breaks, Vertical Splicing



TYPICAL INSULATED BLANK-OFF SECTION



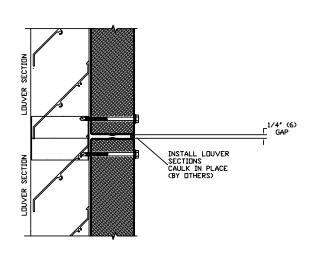
TYPICAL INSULATED JOINER CAP FOR MULLIONS OF CB LOUVERS (SHOWN)
OR MID-SECTION STIFFENERS OF K & CB LOUVERS

# **Accessories**

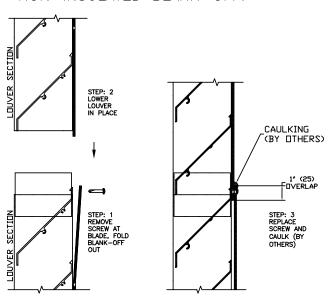


# Field Assembly Multi-Section Installation Screens / Blank-Offs, Vertical Splicing

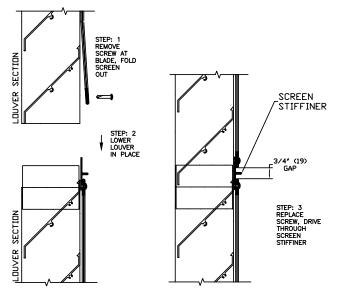
INSULATED BLANK-OFF.



NON-INSULATED BLANK-OFF.



### SCREEN WITH FRAME



## SCREEN WITHOUT FRAME

